

DAILY SPICES REPORT

24 Mar 2025

- JEERA
- DHANIYA
- TURMERIC



Kedia Stocks & Commodities Research Pvt. Ltd.



Research Advisory | White Labelling | Digital Marketing

Daily Spices Update

24 Mar 2025

NCDEX Future Market Update

| Commodity | Expiry | Open | High | Low | Close | % Change |
|-----------|-----------|-----------|-----------|-----------|-----------|----------|
| TURMERIC | 17-Apr-25 | 13,170.00 | 13,570.00 | 13,170.00 | 13,394.00 | 2.45 |
| TURMERIC | 20-May-25 | 13,300.00 | 13,700.00 | 13,300.00 | 13,484.00 | 2.21 |
| JEERA | 17-Apr-25 | 21,850.00 | 22,190.00 | 21,770.00 | 22,055.00 | 1.71 |
| JEERA | 20-May-25 | 21,990.00 | 22,400.00 | 21,990.00 | 22,185.00 | 1.67 |
| DHANIYA | 17-Apr-25 | 7,910.00 | 8,060.00 | 7,910.00 | 7,996.00 | 0.20 |
| DHANIYA | 20-May-25 | 8,002.00 | 8,124.00 | 8,002.00 | 8,068.00 | -0.15 |

Spot Market Update

| Commodity | Place | Price | % Chg |
|----------------------------|-----------|-----------|-------|
| Jeera | उंझा | 21,944.40 | -0.12 |
| Jeera | जोधपुर | 22,250.00 | 0 |
| Dhaniya | गोंडल | 7,761.60 | 0.1 |
| Dhaniya | कोटा | 7,846.30 | 0.37 |
| Turmeric (Unpolished) | निजामाबाद | 12,494.65 | 0.74 |
| Turmeric (Farmer Polished) | निजामाबाद | 13,334.15 | 2.59 |

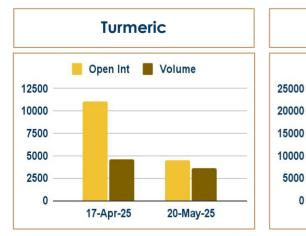
Currency Market Update

KEDIA ADVISORY

| Currency | Country | Rates |
|----------|------------|--------|
| USDINR | India | 85.94 |
| USDCNY | China | 7.25 |
| USDBDT | Bangladesh | 121.76 |
| USDHKD | Hongkong | 7.77 |
| USDMYR | Malaysia | 4.44 |
| USDAED | UAE | 3.67 |
| EURUSD | Europe | 1.08 |

Open Interest Snapshot

| Commodity | Expiry | % Change | % Oi Change | Oi Status |
|-----------|-----------|----------|-------------|----------------|
| TURMERIC | 17-Apr-25 | 2.45 | -3.04 | Short Covering |
| TURMERIC | 20-May-25 | 2.21 | 9.33 | Fresh Buying |
| JEERA | 17-Apr-25 | 1.71 | 1.20 | Fresh Buying |
| JEERA | 20-May-25 | 1.67 | 16.73 | Fresh Buying |
| DHANIYA | 17-Apr-25 | 0.20 | -1.18 | Short Covering |
| DHANIYA | 20-May-25 | -0.15 | 3.25 | Fresh Selling |



Disclaimer: https://tinyurl.com/KediaDisclaimer

kediaadvisory.com

5000

0 -



20-May-25

17-Apr-25



4000

3000

2000

1000

0



20-May-25

Page No. 2

Jeera

📒 Open Int 📕 Volume

17-Apr-25

OI & Volume Chart

Dhaniya

📒 Open Int 📕 Volume

KEDIA ADVISORY

Technical Snapshot



SELL JEERA APR @ 21800 SL 22200 TGT 21400-21200. NCDEX



Trading Levels

| Commodity | Expiry | Close | R2 | R1 | PP | \$1 | S2 |
|-----------|-----------|-----------|----------|----------|----------|----------|----------|
| JEERA | 17-Apr-25 | 22,055.00 | 22430.00 | 22250.00 | 22010.00 | 21830.00 | 21590.00 |
| JEERA | 20-May-25 | 22,185.00 | 22600.00 | 22390.00 | 22190.00 | 21980.00 | 21780.00 |

Disclaimer: https://tinyurl.com/KediaDisclaimer











KEDIA ADVISORY

Technical Snapshot



BUY DHANIYA APR @ 7950 SL 7850 TGT 8050-8150. NCDEX



Trading Levels

kediaadvisory.com

Dhaniya


24 Mar 2025

| Commodity | Expiry | Close | R2 | R1 | PP | \$1 | S2 |
|-----------|-----------|----------|---------|---------|---------|---------|---------|
| DHANIYA | 17-Apr-25 | 7,996.00 | 8138.00 | 8066.00 | 7988.00 | 7916.00 | 7838.00 |
| DHANIYA | 20-May-25 | 8,068.00 | 8186.00 | 8126.00 | 8064.00 | 8004.00 | 7942.00 |

Disclaimer: https://tinyurl.com/KediaDisclaimer



in @kediaadvisory







Page No. 4

Turmeric 24 Mar 2025

KEDIA ADVISORY

Technical Snapshot



SELL TURMERIC APR @ 13200 SL 13500 TGT 12900-12700. NCDEX



MERIC MAY-APR

90.00

Observations

Turmeric trading range for the day is 12978-13778.

Turmeric gained as lower-than-expected arrivals restricted supplies, leading to strong buying interest.

Strong demand supported by positive export trends lifted prices in key trading hubs.

Meanwhile, exports continued to pick up in the second half of 2024, with shipments reaching a four-year high.

In Nizamabad, a major spot market, the price ended at 13334.15 Rupees gained by 2.59 percent.

Trading Levels

| Commodity | Expiry | Close | R2 | R1 | PP | S 1 | S2 |
|-----------|-----------|-----------|----------|----------|----------|------------|----------|
| TURMERIC | 17-Apr-25 | 13,394.00 | 13778.00 | 13586.00 | 13378.00 | 13186.00 | 12978.00 |
| TURMERIC | 20-May-25 | 13,484.00 | 13894.00 | 13688.00 | 13494.00 | 13288.00 | 13094.00 |

Disclaimer: https://tinyurl.com/KediaDisclaimer



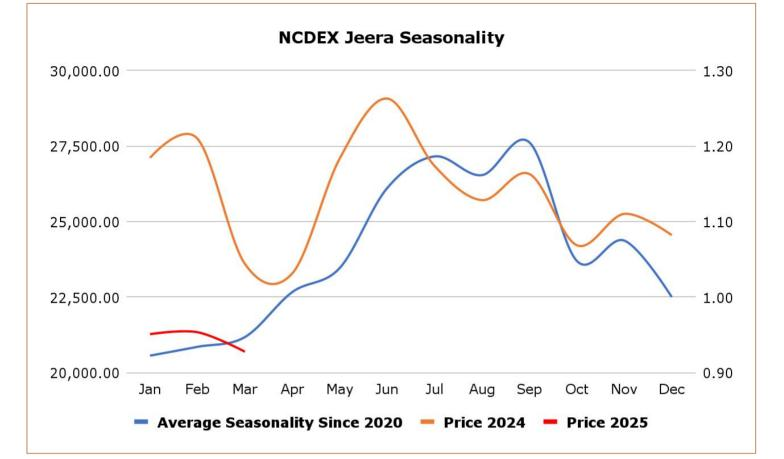


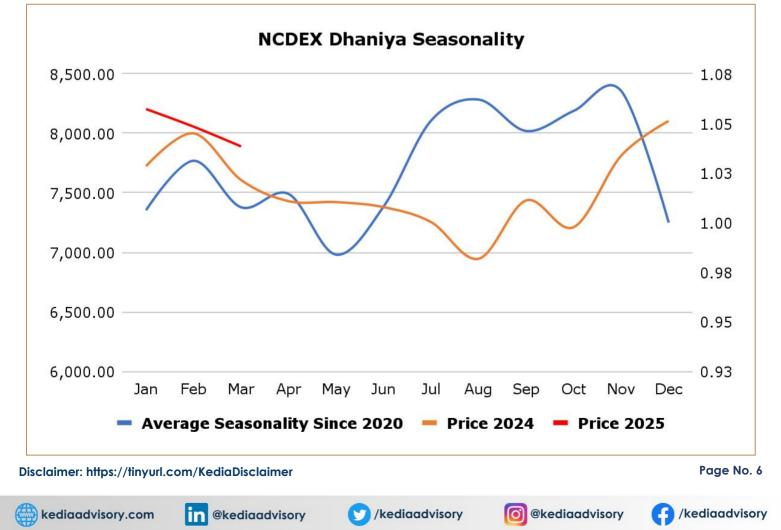




Seasonality 24 Mar 2025

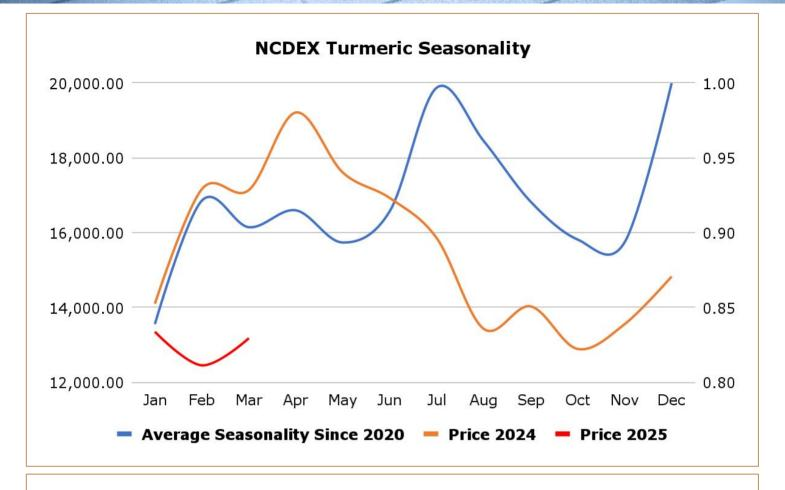
KEDIA ADVISORY



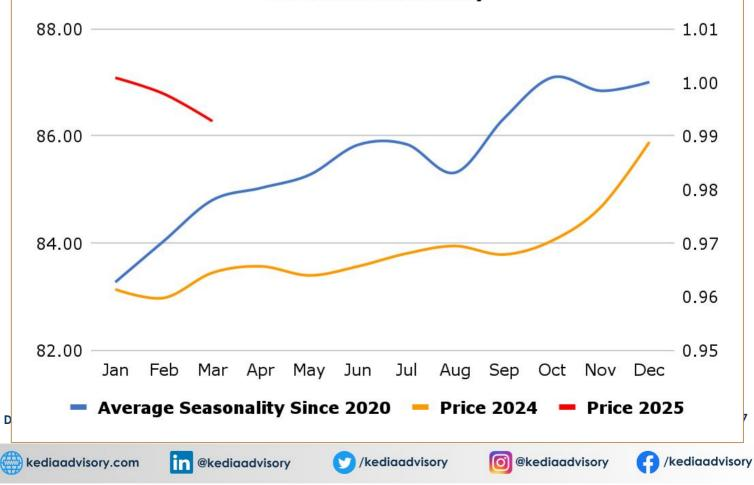


Seasonality 24 Mar 2025

KEDIA ADVISORY



USDINR Seasonality



KEDIA ADVISORY

This Report is prepared and distributed by Kedia Stocks & Commodities Research Pvt Ltd. Our SEBI REGISTRATION NUMBER - INH000006156. for information purposes only. The recommendations, if any, made herein are expressions of views and/or opinions and should not be deemed or construed to be neither advice for the purpose of purchase or sale through KSCRPL nor any solicitation or offering of any investment /trading opportunity. These information/opinions/ views are not meant to serve as a professional investment guide for the readers. No action is solicited based upon the information provided herein. Recipients of this Report should rely on information/data arising out of their own investigations. Readers are advised to seek independent professional advice and arrive at an informed trading/investment decision before executing any trades or making any investments. This Report has been prepared on the basis of publicly available information, internally developed data and other sources believed by KSCRPL to be reliable. KSCRPL or its directors, employees, affiliates or representatives do not assume any responsibility for or warrant the accuracy, completeness, adequacy and reliability of such information/opinions/ views. While due care has been taken to ensure that the disclosures and opinions given are fair and reasonable, none of the directors, employees, affiliates or representatives of KSCRPL shall be liable for any direct, indirect, special, incidental, consequential, punitive or exemplary damages, including lost profits arising in any way whatsoever from the information/opinions/views contained in this Report. The possession, circulation and/or distribution of this Report may be restricted or regulated in certain jurisdictions by appropriate laws. No action has been or will be taken by KSCRPL in any jurisdiction (other than India), where any action for such purpose (s) is required. Accordingly, this Report shall not be possessed, circulated and/ or distributed in any such country or jurisdiction unless such action is in compliance with all applicable laws and regulations of such country or jurisdiction. KSCRPL requires such a recipient to inform himself about and to observe any restrictions at his own expense, without any liability to KSCRPL. Any dispute arising out of this Report shall be subject to the exclusive jurisdiction of the Courts in India.

DISCLAIMER

201 Int 11 11 11

KEDIA ADVISORY

KEDIA STOCKS & COMMODITIES RESEARCH PVT LTD

Mumbai, India SEBI REGISTRATION NUMBER - INH000006156 For more details, please contact: +91 93234 06035 / 96195 51022 Email: info@kediaadvisory.com

Regd.Off.: 1, 2, 3 & 4, 1st Floor, Tulip Bldg, Flower Valley Complex, Khadakpada Circle, Kalyan-(W), Mumbai-421301